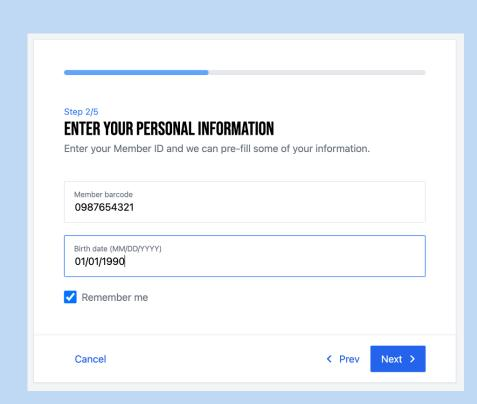
KidZone Reservation Booking

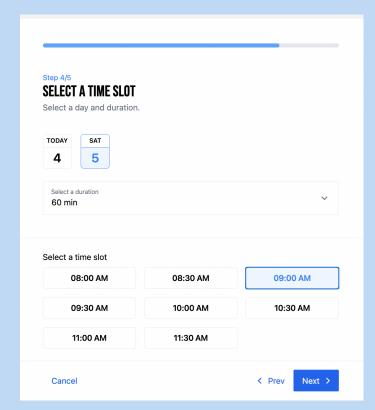
1. Go to KidZone reservation website.



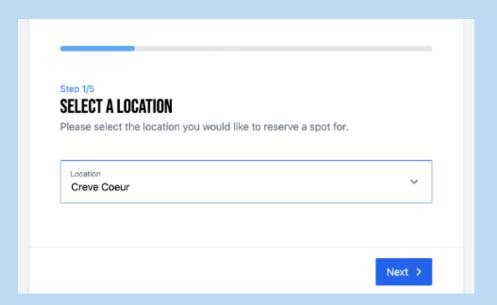
3. Register using your JCC barcode and birthdate.



Select a day & time.
Only available times will appear.
Please note, 12 hrs advanced notice required.



2. Select location.



4. Select children on your account for the reservation.

	ER YOUR CHILDREN'S INFORMATION	
26160	ct the children you would like to reserve.	
✓	CHILD JCC (Age 4)	;
✓	SIBLING JCC (Age 2)	;

6. A confirmation email will contain details & links to change or cancel your reservation, if needed.

